#### Instructions for using the Student Visa online application form outside the UK



**Visas and Immigration** 

## Confirm your visa type

You can access the Student Route overseas visa application form here: <a href="https://visas-">https://visas-</a>

immigration.service.gov.uk/apply-visa-type/tier4

Confirm what type of visa you want to apply for from the options below. If you are not sure, use the <u>check if you need a UK visa tool</u>, or see the <u>visas and immigration</u> <u>guidance pages</u> for information.

Whilst this link may be helpful, students for the University of Nottingham are advised to refer to our guidance here: <a href="https://www.nottingham.ac.uk/go/student-visa">www.nottingham.ac.uk/go/student-visa</a>

Short-term student visa

Student <

Most students should select Student visa category, unless you have been advised to apply for a short-term visa and are studying a pre-sessional English course of between 6 and 12 months.



**Visas and Immigration** 

# Select a country to provide your biometrics

To complete your application, you must make arrangements to provide your biometrics (fingerprints and facial photograph) with our commercial partner, which may involve attending one of their centres. You will be able to see the options available to you after you have completed your application and continue to our commercial partner's website.

Enter the country in which you are making your application and wish to provide your biometrics

Can I enter any country?

You must be applying outside the UK to complete this visa application form. If not, you should be referring back here: https://www.gov.uk/student-visa/extend-your-visa

There are rules based on where you are permitted to apply. Essentially, you need to make your visa application from your country of residence. Please see here for the rules: <a href="https://www.gov.uk/government/publications/where-to-apply-ecb05">where-to-apply-ecb05</a>. Some students who already have a valid UK visa (note: not in the visitor category) may be eligible to apply for their visa in the UK. Please check with us by email: <a href="mailto:immigration-support@nottingham.ac.uk">immigration-support@nottingham.ac.uk</a>

#### Check available biometric enrolment locations

You must <u>check the available biometric enrolment locations</u> for your country of application. You will not be able to change your country of application after you have submitted your application..

If you have entered a country where no biometric enrolment location is available, then you will be redirected to another country. If it is difficult for you to travel to the redirected country, then you can change the country where your will be providing your biometrics.

Options for appointments will be specific to your

Brazil

Change the country where your will be providing your biometrics

location will be specific to your part of the world

I have checked <u>available biometric enrolment locations</u> and can travel to a location in my selected country. If no location is available in that country, then I confirm that I can travel to a location in the redirected country.

I am unable to travel to a location in my selected country or, as there is no location available, to the redirected country.

**⇔** GOV.UK

**Visas and Immigration** 

#### Student visa

Use this form to apply from outside the UK for a Student visa.

You cannot add family members ('dependants') to this application. You must complete a <u>separate form</u> for your dependants.

#### Before you apply

Before you start your application, read the guidance on:

- eligibility
- · how to apply and required documents
- fees

How long it takes you to complete the application will depend on your particular situation. You will be able to save your application and come back to it at another time if you need to.

If you are inactive for 25 minutes you will be automatically logged out.

#### How we use your data

The Home Office will use the personal information you provide to decide whether to grant your application. We may also share your information with other public and private sector organisations in the UK and overseas. For more detail please see the <a href="Privacy Notice">Privacy Notice for the Border, Immigration and Citizenship system</a>. This also sets out your rights under the Data Protection Act 2018 and explains how you can access your personal information and complain if you have concerns about how we are using it.

Apply now

If you are bringing dependants they will each need to fill out a separate

application.

part of the world. You should follow this link to

see the options for your country.

Please see: <u>www.gov.uk/student-visa/</u> <u>family-members</u>

You are eligible to bring dependants if you are:

- a postgraduate **research** student on a course that lasts 9 months or more
- a government-sponsored student on a course that lasts longer than 6 months

Unless government sponsored, postgraduate taught (Masters) students are not permitted to bring dependants

∰ GOV.UK	Visas and Immigration				

**1. Start** 2. Application 3. Documents 4. Declaration 5. Pay 6. Further actions

## Register an email

Enter an email address and password so you can save your answers. You will then be emailed a unique link to let you log back in to your application at a later point, if needed.

Throughout your application, you can select the option to 'Return to this application later' in order to re-send the link to your latest saved application.

Email address	
Create a password	
Your password must be 8 characters or long	er and include a letter and a number or
symbol.	Please make a careful note
<b>←</b>	of your password, as you
Repeat your password	will need it to revisit your application.

∰ GOV.UK		Visas and Immigration			
1. Start	2. Application	3. Documents	4. Declaration	5. Pay	6. Further actions
<b>■</b> Back					

## Additional email

Do you have another email address?



## **Visas and Immigration**

1. Start

2. Application

3. Documents 4. Declaration 5. Pay 6. Further actions



## Your telephone number

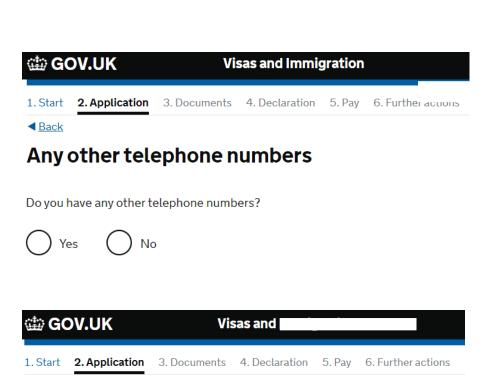
We may contact you by telephone if we have any further questions about your application, or about your immigration status after your application has been decided.

You must notify us immediately if the contact telephone number(s) you provide as part of this application change.

Provide your telephone number

Only include numbers, and for international numbers include the country code. You will be able to add any additional telephone numbers after you click 'Save and continue'.

01152345678
Where do you use this telephone number?
You can select more than one option
For use whilst in the UK
For use whilst out of the UK
Select whether this is your home, mobile or work telephone number
You can select more than one option
✓ Home telephone number
Business telephone number
Mahila talaphana numbar



## Contacting you by telephone

Are you able to be contacted by telephone?

I can be contacted by telephone call and text message (SMS)

I can only be contacted by telephone call

I can only be contacted by text message (SMS)

I cannot be contacted by telephone call or text message (SMS)

∰ GOV.UK		Vis	sas and Immig	gration	
1. Start	2. Application	3. Documents	4. Declaration	5. Pay	6. Further actions
<b>⋖</b> Back					

## **Scholarships**

Do you have a Marshall, Chevening or commonwealth scholarship?

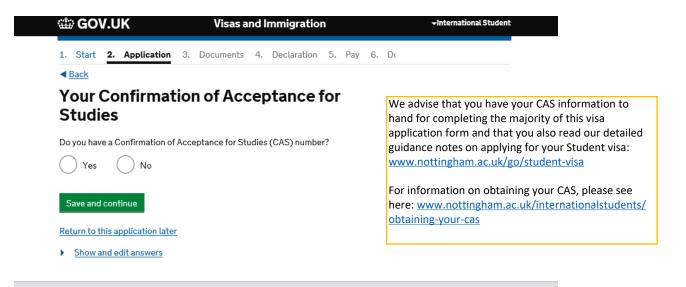
Check the postgraduate scholarship guidance, if you do not know.



■ Back



If you have been awarded a Chevening, Marshall or Commonwealth Scholarship, select 'Yes' and if eligible, the visa application fee won't be charged.



∰ GOV.UK		Visas and Immigration			
1. Start	2. Application	3. Documents	4. Declaration	5. Pay	o. Further actions
<b></b> ■ Back					

#### Your name

Enter your name, as shown in your current passport or travel document.

Your given name is usually your first name. Your family name is the surname that is shared by your family. If you have middle names, include these with your given name. If your name has a suffix (e.g. Jr), include this with your given name. If you have a patronymic name include it with your given names. You must tell us all your given names.

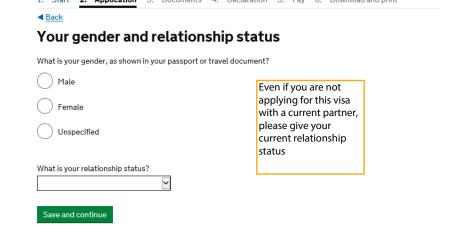
Given name(s)	
Family name	

▶ <u>I cannot enter my name using a current passport or travel document</u>

∰ GOV.UK		Visas and Immigration			
1. Start	2. Application	3. Documents	4. Declaration	5. Pay	6. Further actions
<b></b> ■ Back					

## Any other names

In addition to the names already provided, are you now or have you ever been known by another name? If you have ever been known by any other names you should answer 'yes' and you will be asked for further details. If you You must provide all your names. For example, if you changed your name after have been known by another name in the marriage or have a different name that you use for professional purposes. past but you are not sure if you declared this in previous UK visa applications, No please contact the Visa and Immigration Team for further advice. You do not need to mention unofficial nicknames. GOV.UK Visas and Immigration 1. Start 2. Application 3. Documents 4. Declaration 5. Pay 6. Download and print **◀** Back





## Your address

Address	
	This is where you enter your address in your Home country
Town/City	1
Province/Region/State	
Postal code (if applicable)	
Country	
Is this address also your correspondenc	re address?
	about your application, including after it has
Yes No	
∰ GOV.UK	Visas and Immigration
1. Start <b>2. Application</b> 3. Documen	nts 4. Declaration 5. Pay 6. Further actions
1. Start 2. Application 3. Document 4 Back	nts 4. Declaration 5. Pay 6. Further actions
	nts 4. Declaration 5. Pay 6. Further actions
<b>■</b> Back	nts 4. Declaration 5. Pay 6. Further actions
<b>■</b> Back	
<b>▲</b> Back  About this property	ess?  If you live with your family, you should choose 'Other' and
■ Back  About this property  How long have you lived at this addre	ess?
■ Back  About this property  How long have you lived at this address	ess?  If you live with your family, you should choose 'Other' and write 'I live with my parents / family'
About this property  How long have you lived at this addresselect a unit of time and enter a value.	ess?  If you live with your family, you should choose 'Other' and write 'I live with my parents / family'
About this property  How long have you lived at this addresselect a unit of time and enter a value.  What is the ownership status of your	ess?  If you live with your family, you should choose 'Other' and write 'I live with my parents / family'

∰ GOV.UK	Visas and Immigration	
	•	Further actions
<b>■</b> Back		
Your passport  You must use your passpo	rt or travel document to complete thi	To complete this section accurately you will need your current passport and may need any previous passports issued to you.
Passport number or travel docume	ent reference number	you.
On your passport or travel docume issue' or 'place of issue'.	ent this could also be referred to as 'cou	untry of
Issue date Enter date in the format DD MM Y	page here.	n from your passport
Day Month Year		
Expiry date		
Enter date in the format DD MM Y  Day Month Year	YYY	
d GOV.UK	Visas and Immigration	
1. Start 2. Application 3. Doc	uments 4. Declaration 5. Pay 6. I	Further actions
Your identity card	<	Although you are asked for ID card information, you are not required to submit the actual document as part of the visa process.
Do you have a valid national iden		
_	ed from non-UK governments. This d Iternal passport, provide the details I	
Yes No		

∰ GOV.UK		Visas and Immigration			
1. Start	2. Application	3. Documents	4. Declaration	5. Pay	6. Further actions
<b>■</b> Back					

## Your nationality, country and date of birth Country of nationality Enter your country of nationality or citizenship, as shown on your passport or travel document. If you have previous or additional nationalities or citizenships, you will be able to add these later in the application. Country of birth Place of birth If you are under 18 years old at the time of Enter your place of birth (for example, the city or province), as shown on your your Student visa application, you may be passport or travel document. asked more questions in the visa application form about your accommodation arrangements / care in the UK. You should also prepare to provide a letter from your Date of birth parent/s consenting to your accommodation and care arrangements in the UK and proof of For example, 31 3 2020 your relationship with your parents (such as birth certificate) when you apply for the visa. Day Month Year

∰ GOV.UK	Visas and Immigration			
1. Start 2. Application	3. Documents	4. Declaration	5. Pay	6. Further actions
<b>■</b> Back				
Your other na	tionalitie	es.		
Do you currently hold, o	r have you ever	held, any other r	nationali	ty or citizenship?
You must provide all the	nationalities th	at you currently	hold or h	nave ever held.
Yes No				

∰ GOV.UK		Vis	sas and Immig	gration	
1. Start	2. Application	3. Documents	4. Declaration	5. Pay	6. Further actions
<b></b> ■ Back					

# Previous evidence of English language ability

Please note: students from a majority English-speaking country are not asked about English language, so not all students will see the questions below about English language assessment below, since these questions relate to English language evidence.

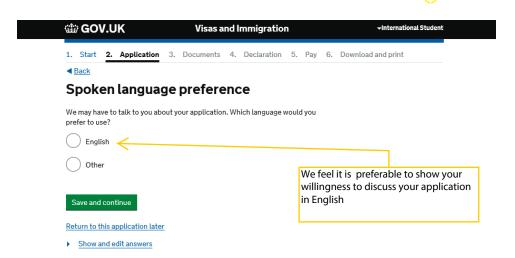
By 'previous application', this means a previous visa application for a UK visa.

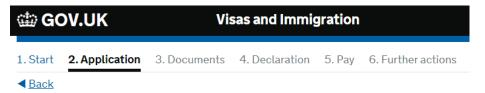
Have you provided evidence of your English language ability in a previous application?

You must have provided evidence that you either:

- scored level B1, B2, C1 or C2 on an approved English language test which assessed your reading, writing, speaking and listening skills
- · have a degree which was taught in English
- have an English GCSE, A level or Scottish National 4 or 5, Higher, or Advanced Higher qualification







## English qualification from a UK school

Do you have an English language or literature qualification from a UK school?

This must be from a school you attended when you were under 18. You will need to provide your exam certificate.

You can use a GCSE, A level, National 4 or 5, Higher, or Advanced Higher qualification.



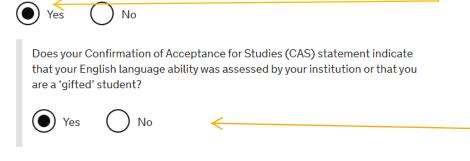


## **English language assessment**

Are you coming to the UK to study at a higher education provider with a track record of compliance?

<u>See the Register of Student sponsors</u> to confirm whether a Higher Education Provider has a track record of compliance. A Higher Education Provider with a track record of compliance will have the status 'Student Sponsor-Track Record'.

The University of Nottingham is an institution with a track record of compliance



Visas and Immigration

1. Start 2. Application 3. Documents 4. Declaration 5. Pay 6. Download and print

All degree level students (Bachelor, Master and PhD) should select 'yes' since the CAS will confirm that English ability has already been assessed. You should not need to show any English evidence.

Foundation and CELE (pre-sessional English) students, please select 'no' - you will be asked for English evidence later - you will also need to show your IELTS for UKVI test with your visa application.

### People financially dependent on you

Does anyone rely on you for financial support? Include both those travelling with you and those who are not.

This could include:

**GOV.UK** 

■ Back

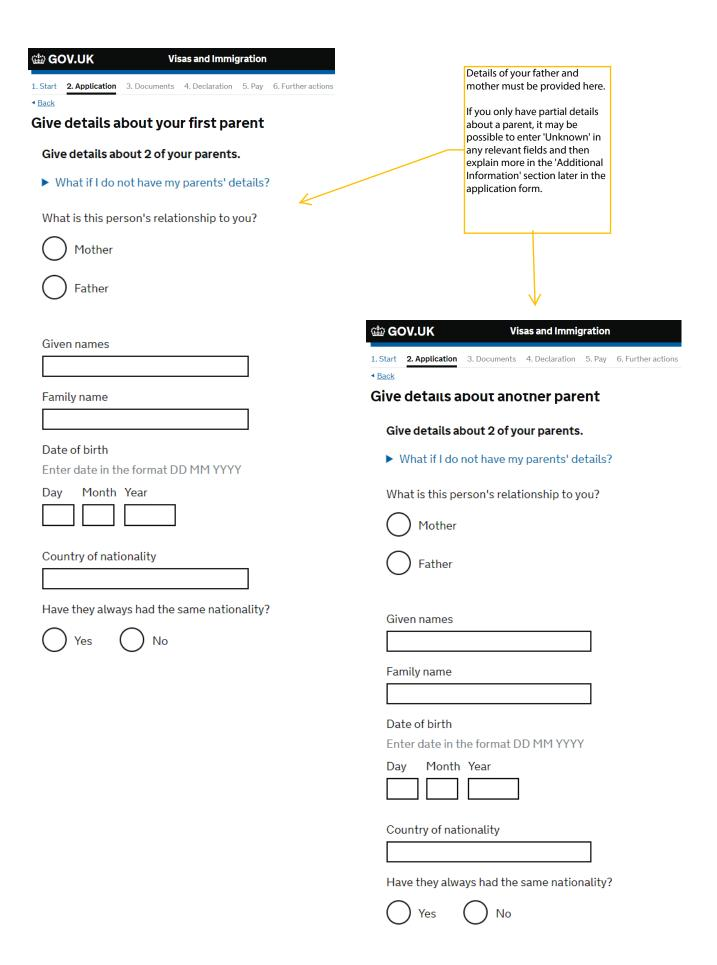
- children under 18
- · children over 18 who live with you at home
- children who you look after all the time
- older relatives who need you for accommodation or other support

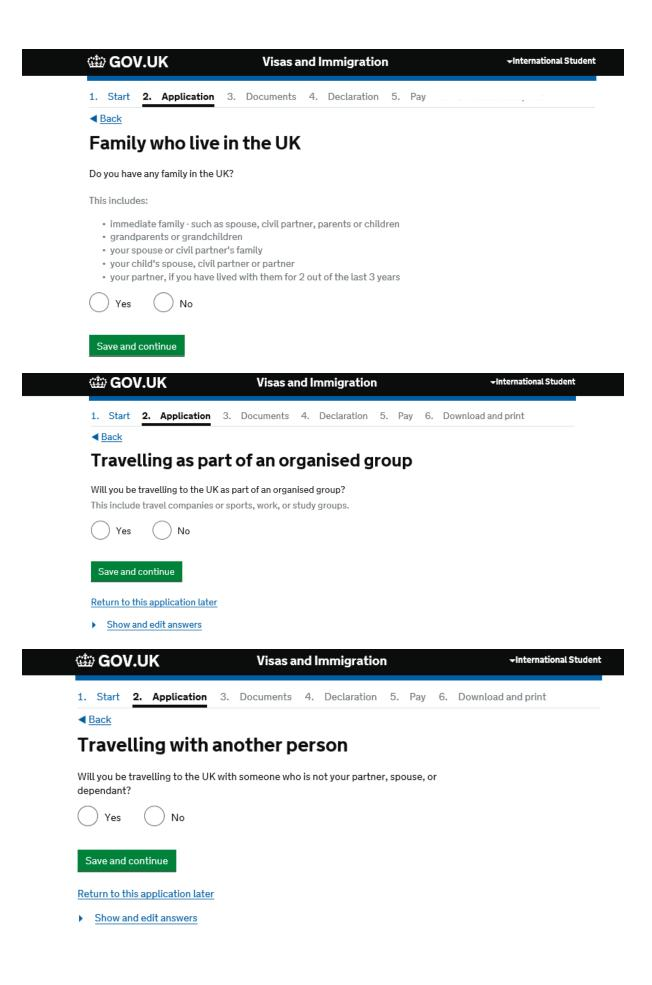
Yes No

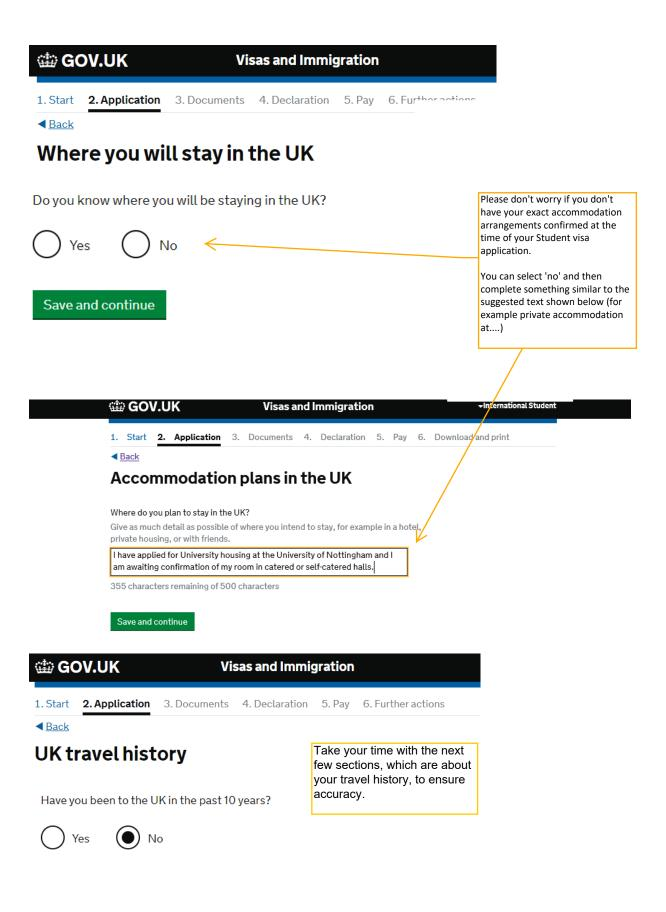
Will these dependants be included in my application?

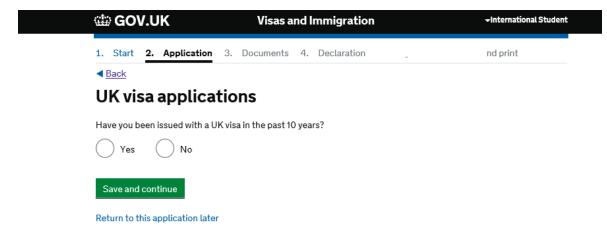
Save and continue

If you have children, you need to give the information here. You will be asked for more detail, such as if they will travel with you, etc. They will still also need to make a separate visa application. Please see: <a href="https://www.gov.uk/student-visa/family-members">www.gov.uk/student-visa/family-members</a>









∰ GOV.UK		Visas and Immigration			
1. Start	2. Application	3. Documents	4. Declaration	5. Pay	6. Further actions
■ Back					

## Travel to Australia, Canada, New Zealand, USA or the European Economic Area

How many times have you visited the following places in the past 10 years?

- Australia
- Canada
- New Zealand
- USA
- European Economic Area (do not include travel to the UK)
- ➤ Which countries are part of the European Economic Area (EEA)?

  Zero

  Once

  2 to 5 times

d GOV.UK		Visas and Immigration			
1. Start	2. Application	3. Documents	4. Declaration	5. Pay	6. Further actions
<b>■</b> Back					

## World travel history

6 or more times

Have you been to any other countries in the past 10 years?

Do not include visits to the UK, USA, Canada, Australia, New Zealand, Switzerland or the European Economic Area.

▶ Which countries are part of the European Economic Area (EEA)?

Yes No

∰ GOV.UK		Vi	sas and Immig	gration	
1. Start	2. Application	3. Documents	4. Declaration	5. Pay	6. Further actions
<b>⋖</b> Back					

## Your planned travel information

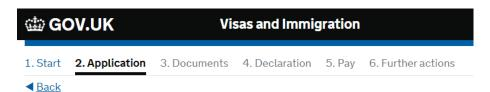
Datey	Date you plan to arrive in the UK					
Enter date in the format DD MM YYYY						
Day	Month Year					

When completing this section, please note that you cannot apply for the Student visa more than 6 months prior to your course start date.

You can only travel to the UK as follows:

1 month prior to the course start date
For courses of 6 months or more or for pre-sessional courses

1 week prior to the course start date For courses of less than 6 months



## **Immigration history**

Please make sure that you are honest in this section and the following sections regarding your immigration history, as it can harm your visa application if you are later found to have withheld information.

For either the UK or any other country, have you ever been:

- · Refused a visa
- · Refused entry at the border
- · Refused permission to stay or remain
- Refused asylum
- Deported
- Removed
- · Required to leave
- · Excluded or banned from entry

( ) Yes	( ) No
$\bigcirc$	

∰ GOV.UK		Visas and Immigration			
1. Start	2. Application	3. Documents	4. Declaration	5. Pay	6. Further actions
<b>⋖</b> Back					

## **Breach of UK immigration law**

#### Have you ever:

- entered the UK illegally
- · remained in the UK beyond the validity of your visa or permission to stay
- breached the conditions of your leave, for example, worked without permission or received public funds when you did not have permission
- given false information when applying for a visa, leave to enter, or leave to remain
- breached UK immigration law in any other way

Yes	$\bigcap$ No

∰ GOV.UK		Visas and Immigration			
1. Start	2. Application	3. Documents	4. Declaration	5. Pay	6. Further actions
<b>◀</b> <u>Back</u>					
Convictions and other penalties <					

Please make sure that you are honest in this section and the following sections regarding your history as it can harm your visa application if you are later found to have withheld information. You must give details of any criminal convictions or penalties, or involvement with war crimes or terrorism.

Only select one answer at a time. If you need to give more than one answer, you can do so on another page.

A criminal conviction

A penalty for a driving offence, for example disqualification for speeding or no motor insurance

An arrest or charge for which you are currently on, or awaiting trial

A caution, warning, reprimand or other penalty

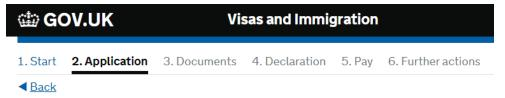
A civil court judgment against you, for example for non payment of debt, bankruptcy proceedings or anti-social behaviour

A civil penalty issued under UK immigration law

No, I have never had any of these

At any time have you ever had any of the following, in the UK or in another country?

You must tell us about spent as well as unspent convictions. You must tell us about any absolute or conditional discharges you have received for an offence.



## War crimes

You must read all of the information on this page before answering.

#### ▼ War crimes

War Crimes are grave breaches of the Geneva Conventions committed during an armed conflict. This includes an internal armed conflict and an international armed conflict.

The types of acts that may constitute a war crime include:

- wilful killing
- torture
- · extensive destruction of property not justified by military necessity
- · unlawful deportation
- · the intentional targeting of civilians
- · the taking of hostages

Crimes against humanity include:

Acts committed at any time (not just during armed conflict) as part of a
widespread or systematic attack, directed against any civilian population
with knowledge of the attack. This would include offences such as murder,
torture, rape, severe deprivation of liberty in violation of fun
of international law and enforced disappearance of persons

#### Genocide includes:

 Acts committed with intent to destroy, in whole or in part, a national, ethnic, racial or religious group

This guidance is not exhaustive. The full definitions of war crimes, crimes against humanity and genocide can be found in Schedule 8 of the International Criminal Court Act 2001 at <a href="Legislation.gov.uk">Legislation.gov.uk</a>. It is your responsibility to satisfy yourself that you are familiar with the definitions and can answer the questions accurately.

invol	vement i	n, war crimes, crimes against humanity, or genocide?	
$\bigcirc$	Yes	No	
	I have r	ead all of the information about war crimes, including the guidanc	e

In either peace or war time have you ever been involved in, or suspected of

## 1. Start 2. Application 3. Documents 4. Declaration 5. Pay 6. Further actions ■ Back

## **Extremist organisations and views**

► Extremist organisations	
Have you ever been a member of, or given support to, an been concerned with extremism?	organisation which is or has
Yes No	
► <u>Extremist views</u>	
Have you, by any means or medium, expressed any extre	mist views?
Yes No	
I have read all of the information about extremist of including the guidance	organisations and views,
GOV.UK Visas and I	mmigration
1. Start 2. Application 3. Documents 4. Declar	ation 5. Pay 6. Further actions
■ Back	
Person of good character	
Have you, as a part of your employment or otherwise activity on behalf of a non-UK government which you interests or national security of the UK or its allies?	
Yes No	
Have you ever engaged in any other activities which is be considered to be a person of good character?	might indicate that you may not
Yes No	
Is there any other information about your character of like to make us aware of?	or behaviour which you would
Yes No	We expect the answer to all of these questions in the vast majority of cases. If you are unsure about any of the questions in this section, please do contact us <a href="https://www.nottingham.ac.uk/internationalstudents/advisers">www.nottingham.ac.uk/internationalstudents/advisers</a>
	The state of the s

You must read all of the information on this page before answering.

GOV.UK Visas and I	Immigration
1. Start 2. Application 3. Documents 4. Declar	ration 5. Pay 6. Further actions
Your employment history	
Have you ever worked for any of the following	types of organisation?
Include information for any paid or unpaid wo	rk. Select all that apply.
Armed Forces (career)	
Armed Forces (compulsory national or	military service)
Government (including Public or Civil A compulsory national service)	Administration and non-military

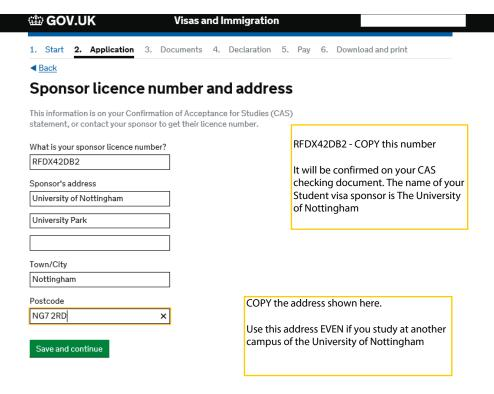
Security organisations (including police and private security services)

Judiciary (including work as a judge or magistrate)

I have not worked in any of the jobs listed above

Intelligence services

Media organisations





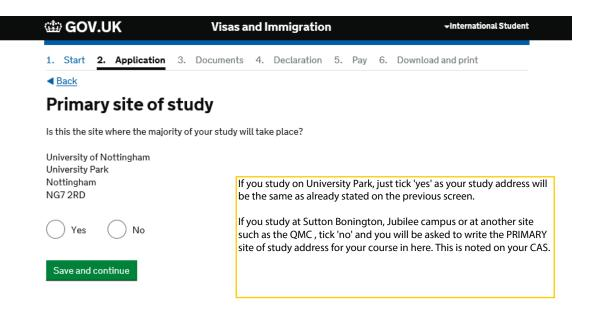
## **Place of Study**

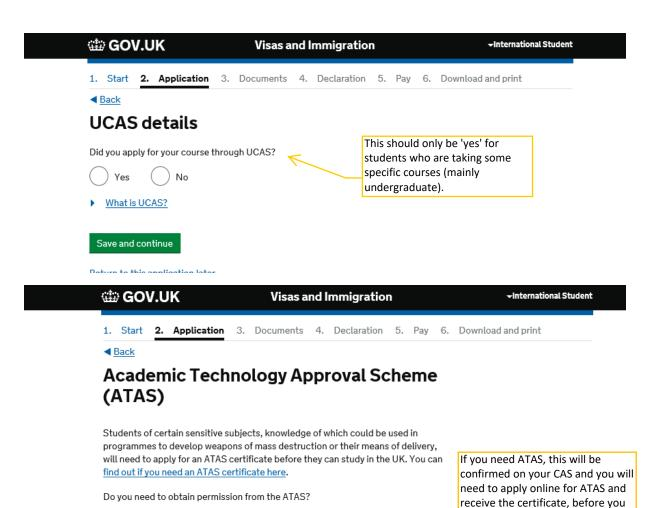
What type of sponsor will you be studying with?

The <u>Register of Student sponsors</u> sets out what type of sponsor each institution on the register is. A Higher Education Provider with a track record of compliance will have the status 'General Student Sponsor – Track Record'.

▶ What is the difference between a school and a higher education institution?

Independent School	The University of Nottingham is an institution
Higher Education Provider	with a track record of compliance
Higher Education Provider with a track record of compliance	
Overseas Higher Education Provider	
Publicly Funded College	
Private Provider	



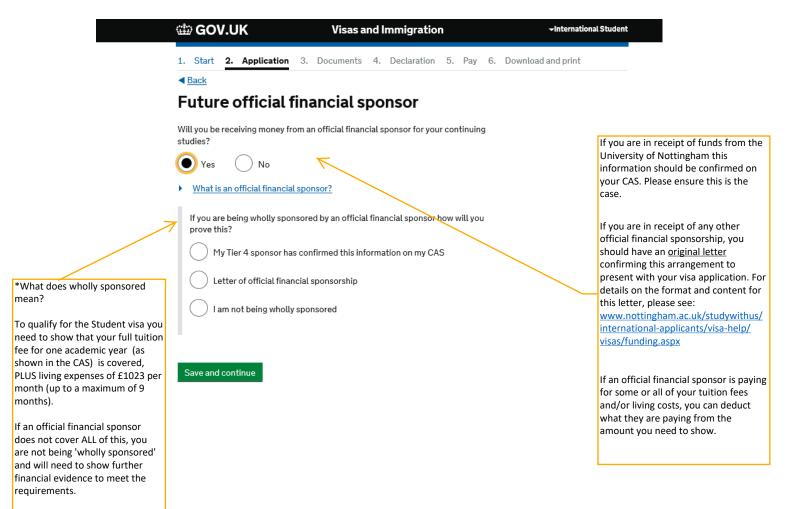


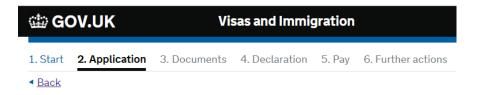
Yes

Save and continue

Νo

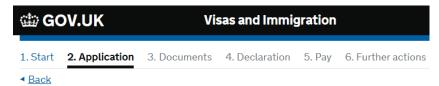
can apply for your student visa.





Course information

Name of sponsor institution (school/college/unive	The University of Nottingham is your sponsor institution. The oth information is on your CAS.
	Please use your CAS to complete this section as the information should match.
Course name	
Qualification you will get	
This is the level of the qualification you will receive If you are unsure about the level of your qualification levels mean here or ask your sponsor institution.	
τ	
Are you going to be a student union sabbatical officer?  What is a student union sabbatical officer?  Yes No  No  Visas and Immigration  1. Start 2. Application 3. Documents 4. Declaration 5. F	ion
Course dates	
Course start date Provide the start date of your main course of study, but do courses you may be taking before.	o not include any other
Enter date in the format DD MM YYYY	This information is usually exactly as stated on your CAS
Day Month Year	but there are two exceptions:
	Current students continuing on the same course - please put the start date referred to in your CAS. This might not be your actual true course start date, but it will be the start
Course end date	date of your next visa period. The end date of your course should also be reflected on your CAS.
Day Month Year	silvana also be reflected on your crisi



## **Accommodation payments**

Have you or your parent(s)/legal guardian(s) already paid any money to your sponsor for accommodation?


This is only money paid to your sponsor. For example, this does not include money paid to a private landlord or housing organisation. There is a limit on how much of this will count towards your maintenance requirement, and this is set out in the guidance <a href="here">here</a>

Yes No

This question is asking if you have paid any money to the university (your Student visa sponsor) for accommodation. The answer should be "no" as we do not include accommodation payments on the CAS and students are advised not to pay anything other than the deposit until they have secured their Student visa.

Using receipts to demonstrate University accommodation payments is not advised because this is not listed as an acceptable method of demonstrating maintenance/ living costs in the student immigration rules. We strongly advise students to make plans to show the full amount for living costs (£9207) in personal bank statements, by way of a sponsor letter or other valid form of financial evidence.

∰ GOV.UK	Visas and Immigration		▼International Student	
Start 2. Application	3. Documents 4. Declaration 5	5. Pay 6.	Download and print	
■ <u>Back</u>				
Course fees				
What are your course fees for y	your first year?			
nformation is on your Confirma	2 months, state the total course fee. This ation of Acceptance for Studies (CAS) st your sponsor for this information.			
Have you or your parent(s) or lees? Hease select No if your course	egal guardian(s) already paid any of your	course	Your CAS should show the amount that you tuition fees are for the first year (or, for current students, this will be the current or	
Yes No			next academic year as stated on the CAS)	
How much has been paid? €			The CAS should also any money that you have paid.	
How can you prove this amo	ount has been paid?		We do <u>not</u> advise that you present receipts evidence of payment because this is not list as an acceptable method of demonstrating	
My sponsor has confi	rmed this information on my CAS		fees paid in the student immigration rules.	
Receipts				
O receipe				



#### **Student Loan**

You must show that you have enough money to cover your course fees and living costs. Read the guidance to find out how much money you need to show and what documents you can use as evidence.

Are any of the maintenance funds required for this application in the form of a student loan?

Yes No

# GOV.UK Visas and Immigration 1. Start 2. Application 3. Documents 4. Declaration 5. Pay 6. Further actions

#### Maintenance funds

Court document

You must show that you have enough money to cover your course fees and living costs. Read the guidance document to find out how much money you need to show and what documents you can use as evidence.

Are all of the maintenance funds required for this application in a bank account with your name on it?

Yes No

Are you relying on money held in an account under your parent(s) or legal guardian(s) name?

Yes No

Do you have permission from your parent(s) or legal guardian(s) to use this money?

Yes No

How can you prove they are your parent(s) or legal guardian(s)?

Birth certificate

Adoption certificate

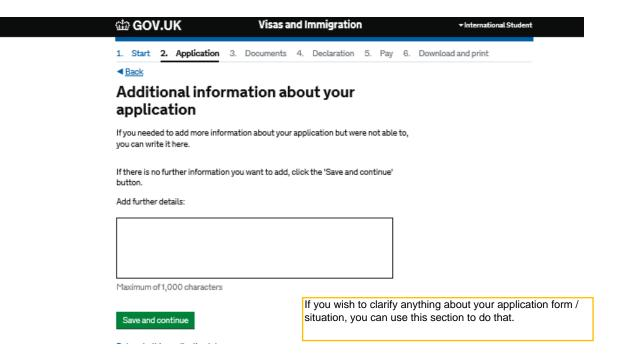
If you don't know exactly how much money you need to show, check with the Visa and Immigration Team before completing this visa application form.

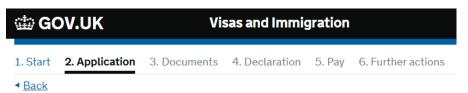
The general rule is that you need to show that any unpaid tuition fees for one academic year (as shown in the CAS) are covered, PLUS living expenses of £1023 per month (up to a maximum of 9 months\*).

\*where the course or period on the CAS is less than 9 months, you should calculate from the start date on the CAS to the end date on the CAS, rounding any partial months up to a full month's living cost (e.g. 31 July to 5 December would be 6 months).

Please make sure you have read our guidance about financial evidence to make sure you understand the correct format and requirements for any bank statements you provide:

www.nottingham.ac.uk/ studywithus/internationalapplicants/visa-help/visas/ funding.aspx





## **Check your answers**

Check the information below before you continue to the next section.

The content here will summarise your application so far. This is a good opportunity to check your application again before continuing.

You can click edit next to any section of the form, if you need to change some information.

### **⊞** GOV.UK

#### **Visas and Immigration**

1. Start 2. Application

3. Documents

4. Declaration

5. Pay

will <u>not</u> be required to submit evidence of qualifications or financial documents with your Student visa application.

However, you should still hold the required to submit the submit to the required to submit the submit to t

However, you should still hold the required evidence as you may be asked to submit proof at a later stage.

If your nationality appears here: https://www.gov.uk/guidance/immigration-rules/appendix-student (section 22.1) then you

**◀** Back

#### **Documents**

#### **Mandatory documents**

These documents are mandatory and you must provide them as part of your application. Tick the box to agree that you will provide each document:

The passport or travel document for

from China

#### Other documents

If you do not provide these documents, your application may be delayed or refused.

The birth certificate for

This must be a full birth certificate that shows the names of both of your parents.

A letter of permission from your legal guardian(s)/parent(s) confirming use of their money and relationship to you

After you submit your application, you must provide your documents to our commercial partner. You can provide your documents by:

- uploading copies of your documents yourself through our commercial partner's website, free of charge
- taking your documents (originals or copies) to your appointment where our commercial partner will scan them for you, for a fee

If you choose to pay for the assisted scanning service, all documents (originals or copies) need to be A4 size or you may be charged to make them suitable for scanning.

If we require passports, you must take the originals to your appointment. If you have self-uploaded copies on our commercial partner's website you must still take your original passports, but will not be charged for scanning.

#### **Tuberculosis test results**

You may need to be tested for tuberculosis (TB). If your test shows that you do not have TB, you will be given a certificate which is valid for 6 months from the date of your x-ray. Include this certificate with your UK visa application. <a href="Check">Check</a> if you need to get tested.

In this list, you could see a number of possible documents including:

- Passport
- Original qualification evidence (as referred to in the CAS) - note this applies only to students starting a new course, not current, continuing students
- Evidence of your SELT (Secure English Language Test) but only if referred to in you CAS
- ATAS (but only if referred to in your CAS)
- Financial evidence \*

\* You may not need to show this evidence if you qualify for differentiation arrangements based on nationality or if you provided this evidence as part of a previous visa application. Please see additional guidance above.

You will also see instructions relating to the process for preparing your documents for your biometric appointment. For applications where documents are processed digitally, we suggest that you should prepare and scan your documents according to these instructions to avoid any additional fees or delays at the Visa Centre.

You should include all of the documents listed under both 'mandatory' and 'other' as part of your application.

#### Former financial sponsorship

#### \*\*Please note\*\*

If you have received sponsorship in the last 12 months from a government or an international scholarship agency for all of your tuition fees and your living expenses but no longer receive funding from them, you must provide a letter from your former financial sponsor confirming that they give their consent for your immigration application. If you do not provide this letter, your application will be refused.

More information on this can be found in paragraph ST1.3 Appendix Student rules: <a href="https://www.gov.uk/guidance/immigration-rules/appendix-student">www.gov.uk/guidance/immigration-rules/appendix-student</a>

## **∰** GOV.UK

#### **Visas and Immigration**

1. Start 2. Application 3. Documents 4. Declaration 5. Pay 6. Further actions

**◀** Back

## **Conditions**

If your application is successful, there will be conditions on your visa or leave to remain. This will include, for example, whether you are able to work in the UK.

If you stay in the UK without permission:

- · You can be detained
- · You can be prosecuted, fined and imprisoned
- · You can be removed and banned from returning to the UK
- You will not be allowed to work
- You will not be able to rent a home
- You will not be able to claim any benefits and can be prosecuted if you try to
- You can be charged by the NHS for medical treatment
- · You can be denied access to a bank account
- · DVLA can prevent you from driving by taking away your driving licence



I confirm that I understand and accept these conditions

∰ G(	OV.UK	Visas and Immigration				
1. Start	2. Application	3. Documents	4. Declaration	5. Pay	6. Further actions	
■ Back						

## **Declaration**

By sending this application, you confirm that to the best of your knowledge and belief the following is correct:

- the information relating to the application
- · the supporting evidence

I understand that the data I have given can be used as set out in the privacy policy

I consent to organisations, including financial institutions, providing information to the Home Office when requested in relation to this application.

I understand that any passports/travel documents submitted in support of my application, which remain uncollected after 3 months from the date they were ready for collection, will be returned to an office of the authority that issued the document. If this happens, the Visa Application Centre will be able to advise where the document has been sent.

I have discussed with any other applicants that I am acting on behalf of, and confirmed that the contents of the application are correct and complete.

Lagree to the terms and conditions.

I understand that if false information is given, the application can be refused and I may be prosecuted, and, if I am the applicant, I may be banned from the UK.

I conf	irm that:
$\bigcirc$	I am the applicant aged 18 or over
$\bigcirc$	I am the applicant aged under 18
$\bigcirc$	I am the parent or legal guardian of the applicant who is aged under 18 and completing and submitting the form on their behalf
$\bigcirc$	I am submitting the form on behalf of the applicant

1. Start 2. Application 3. Documents 4. Declaration 5. Pay 6. Download and print

**◀** Back

#### Immigration Health Surcharge (IHS)

You must pay your Immigration Health Surcharge (IHS) before you can complete your visa application. You will pay your IHS on another website, then return to this site to complete and pay for your application.

If you are exempt, you will still need to get a reference number from the IHS

Your IHS reference number will automatically be included on your application once you pay and return to this site.



Your answers will be locked when you go to the IHS website, even if you do not pay your IHS straight away. If you need to make any changes to your answers you must do so now.

Check your answers

Go to IHS website

Return to this application later

#### Important!

The date that you PAY for your visa application, that will be considered as a date you MAKE your student visa application.

Before continuing to pay, please make sure:

- 1) Your answers are accurate and honest
- 2) Your financial evidence is ready, prepared and held in a manner specified by the immigration rules, even if you qualify for the differentiation arrangements\*
- 3) Your other documentation is ready and prepared
- \*If you are self-funding, you should already have held your funds for 28 days prior to the date of your online application.

The IHS will cost £776 per year, and £338 for any partial year. The calculation is done on the basis of the expected visa end date (not the end date in the CAS)

## **IHS Payment Screen**

## GOV.UK Immigration health surcharge

ALPHA This is a new service – your <u>feedback</u> will help us to improve it.

## **Summary**

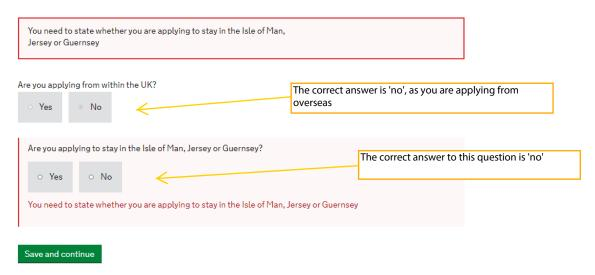
The information taken from your visa application can't be changed or removed. If you'd like to change or remove this information you must start your visa application again.

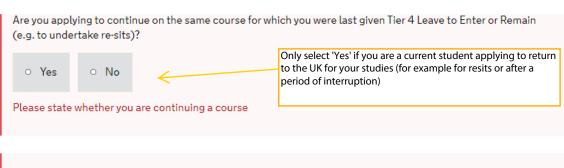
#### Your details

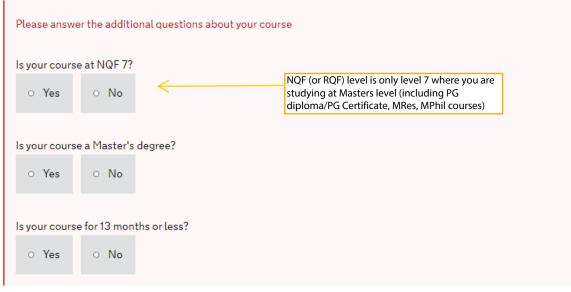
Applying from UK	No	
Staying in Isle of Man, Jersey or Guernsey?	Add where you are planning to stay	
Full name	Jenny Storer	
Email	jemy.etere @tili_jl	
From	United States of America	
Visa route	Student	
Visa type	Student	
Course start date	Add your course start date	
Course end date	Add your course end date	
Continuing course	Add whether you are continuing a course	
Location of course	Add the location of your course	
NQF7 Course		Change
Masters Degree Course		Change
Course less than 13 Months		<u>Change</u>
Passport or travel document number	A12345678	
Date of birth	25 November 2000	

All of the sections highlighted in red above need to be completed in order for you to be able to submit the form.

#### **Your Location**









We understand that after the IHS payment, you will be given further guidance on your next steps. We believe that you will be prompted to enter our ACL (alternative collection location) code, which is **2HE427**. **Please make sure you enter this code so that your BRP visa card is delivered to The University of Nottingham directly.** From 2024, some students will receive an 'eVisa' and not receive a BRP card, but if given the option, you should still enter the ACL code.